

NYMBUS FLAM TM

NYMBUS RLAM TM

0 0 0 0 0 0

0 0 0 0 0 0





I. Description

0

- System for natural day light
- System for smoke and heat ventilation
- NYMBUS FLAM TM in case of fire for facade mounting
- NYMBUS RLAM TM in case of fire for roof mounting

1.1.Integrity in

- All types of constructions
- All types of roof and facade packages

1.2. Function

- Natural day light
- Natural ventilation
- Smoke and heat ventilation

1.3. Correspondence

NYMBUS FLAM $_{\rm TM}$ and NYMBUS RLAM $_{\rm TM}$ are in accordance with the following Directives and Standards.

| General standarts | | | |
|--|-----------------------|----------------------|--|
| 1 | EN 12101 - 2 | | |
| Additional test and approvals for NYMBUS RLAM TM | | | |
| 2 | Soft body impact test | J 1200 - impact of | |
| | | large and small body | |





II. Components

NYMBUS FLAM TM and NYMBUS RLAM TM are applicated on industrial buildings and offices to shopping centres and atria.




2.1. Multilateral louvered ventilator

The louvered ventilator that extracts large volumes of warm air and smoke within a short period of time. The system is both suitable for air feed (facade) and air extraction (facade and roof).

Lamella components:

- Single skin aluminum lamella
- Double skin thermo insulated aluminum lamella
- Lamella from cellular polycarbonate
- Double skin glass lamella





 $^{\circ}$

0

2.2. Sections

0 0 0 0

2.2.1.Cross section

 $^{\circ}$

 $^{\circ}$

0 0

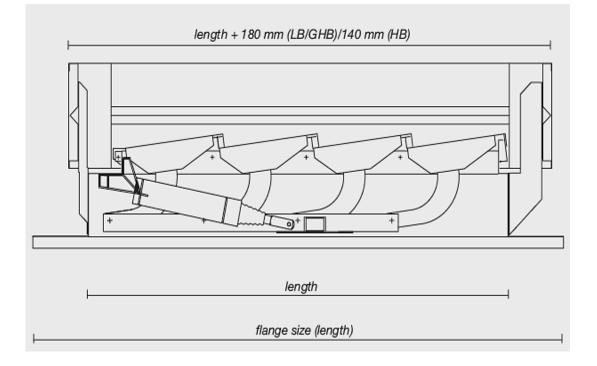
0

0 0 0 0

0 0 0

0 0

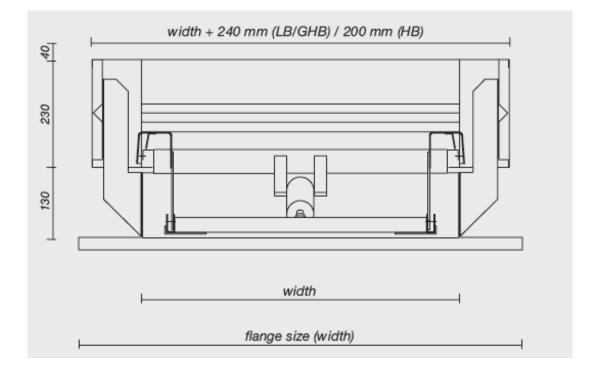
0 0



0 0 0 0

0 0 0 0

2.2.2. Longitudinal section





2.3. Materials

Aluminium is tempered, sea water- and corrosion-resistant AIMg3. Corrosion-resistant bearings. Seal incorporating a weather-resistant sealing strip longitudinally and energy strips. The seal is applied in such a manner that there is no risk of freezing and a high level of draftproofness is guaranteed.


Note:The Ral is optional.

2.4.Base


2.4.1. Low base




2.4.2. High base



2.4.3. Insulated high base



2.3.4. With flange insulation

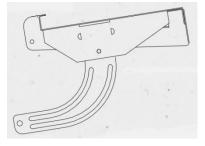




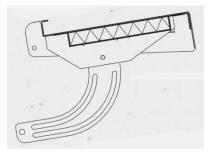
2.5. Louvre technology



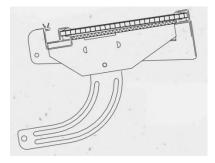
2.5.1. Alu = single-walled aluminium



2.5.2. Alu-iso = double-walled insulated aluminium



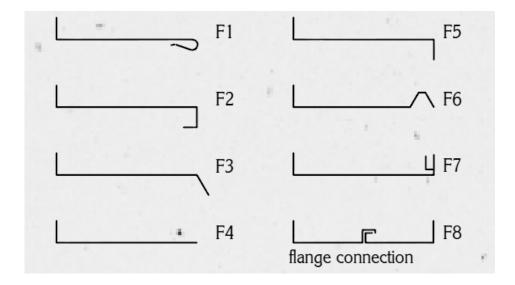
2.5.3. Isolux = transparent or opal, doublewalled polycarbonate 8 or triple-walled 16 mm (can also be fitted in laminated or reinforced glass





2.6. Flanges

0 0



0 0 0 0

0 0 0 0 0

0

0

0

0

2.7. Function upgrade elements

- Safety grid
- Burglar grid
- Insect and bird screen
- Sun protection elements

III. Ventilation function and technical parameters

3.1. Daily ventilation

- Elecrtric motor 24V
- Motor 230V, AC. Opening height 300/500mm





• Pneumatic cylinder. Opening height - 300/500mm



3.2. RWA function

3.2.1. NYMBUS FLAM TM

| Wind load | WL 1000 |
|-----------------------------------|-----------|
| Snow load | SL O |
| Low ambient temperature | T (00) |
| Resistance to heat classification | В 300 |
| Reliability | Re 1000 |
| Reliability for daily ventilation | Le 10 000 |

3.2.2. NYMBUS RLAM TM

| Wind load | WL 1500 |
|-----------------------------------|-------------------|
| Snow load | SL 125-750 (2000) |
| Low ambient temperature | T (00) |
| Resistance to heat classification | В 300 |
| Reliability | Re 1000 |

Note: For more information, please contact your consultant.